



ULTRAFAST RECTIFIER

VOLTAGE RANGE 200 to 600 Volts CURRENT 4.0 Amperes

FEATURES

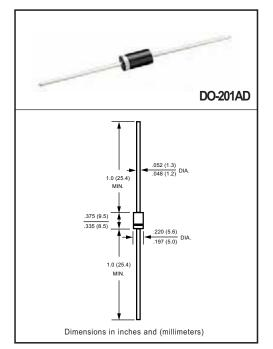
- * High reliability
- * Low leakage
- * Low forward voltage
- * High current capability
- * Ultrafast switching speed
- * High surge capability
- * Good for switching mode circuit
- * P/N suffix V means AEC-Q101 qualified, e.g:MUR420V
- * P/N suffix V means Halogen-free

MECHANICAL DATA

- * Case: Molded plastic
- * Epoxy: Device has UL flammability classification 94V-O
- * Lead: MIL-STD-202E method 208C guaranteed
- * Mounting position: Any
- * Weight: 1.18 gram

MAXIMUM RATINGS AND ELECTRICAL CHARACTERISTICS

Ratings at 25 °C ambient temperature unless otherwise specified. Single phase, half wave, 60 Hz, resistive or inductive load. For capacitive load, derate current by 20%.



MAXIMUM RATINGS (@ TA=25 °C unless otherwise noted)

RATINGS	SYMBOL	MUR420	MUR440	MUR460	UNITS
Maximum Recurrent Peak Reverse Voltage	V _{RRM}	200	200 400 600		
Maximum RMS Voltage	V _{RMS}	140	140 280 420		
Maximum DC Blocking Voltage	V _{DC}	200	200 400 600		
Maximum Average Forward Rectified Current at T _A =55°C	IO		4.0		Amps
Peak Forward Surge Current 8.3 ms single half sine-wave superimposed on rated load (JEDEC method)	I _{FSM}	125	110		
Current Squarad Time	l ² t	64.8	5	A ² /Sec	
Operating and Storage Temperature Range	T _J , T _{STG}	-55 to + 150			۰C

ELECTRICAL CHARACTERISTICS(@TA=25 °C unless otherwise noted)

CHARACTERISTI	SYMBOL	MUR420	MUR440	MUR460	UNITS	
Maximum Instantaneous Forward Vo	VF	1.05	1.45		Volts	
Maximum DC Reverse Current	@T _A = 25°C	-	5	10		uAmps
at Rated DC Blocking Voltage	@T _A = 150°C	IR	2	5	5	mAmps
Maximum Reverse Recovery Time	trr	25	5	0	nSec	

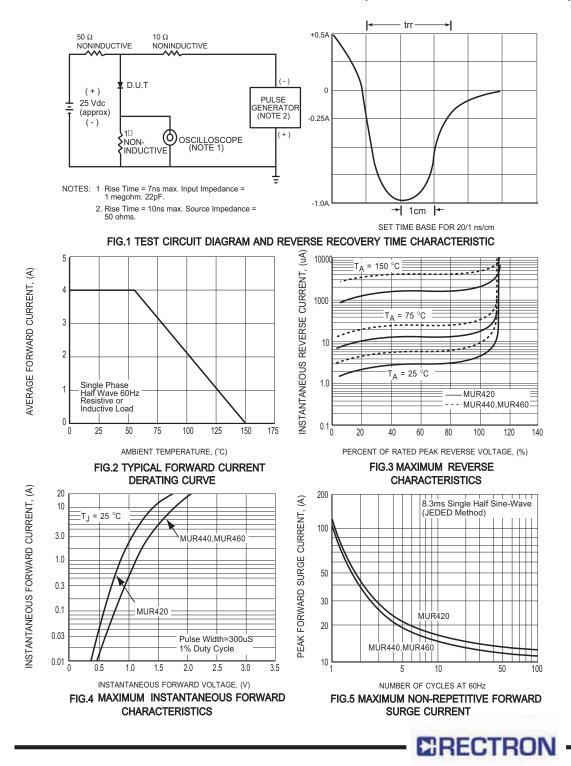
NOTES : 1. Test Conditions: I_F = 0.5A, I_R = -1.0A, I_{RR} = -0.25A

2. " ROHS complaint"

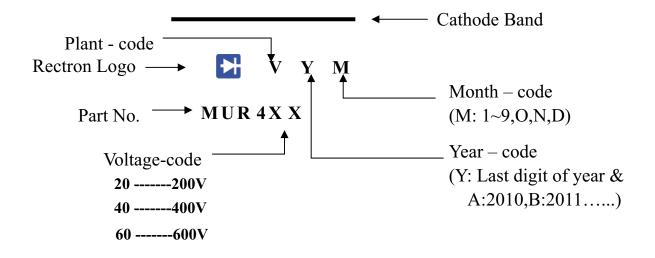
3. Available in Halogen-free epoxy by adding suffix -HF after the part nbr.

2018-11 REV:C

RATING AND CHARACTERISTICS CURVES (MUR420 THRU MUR460)



Marking on the body



PACKAGING OF DIODE AND BRIDGE RECTIFIERS

BULK PACK

PAG	CKAGE	PACKING CODE	EA PER BOX	INNER BOX SIZE (mm)	CARTON SIZE (mm)	EA PER CARTON	GROSS WEIGHT(Kg)
D	O-201	-B	500	300*73*40	347*320*271	12,000	15.9

REEL PACK

PACKAGE	PACKING CODE	EA PER REEL	EA PER INNER BOX	COMPONENT SPACE (mm)	TAPE SPACE (mm)	REEL DIA (mm)	CARTON SIZE (mm)	EA PER CARTON	GROSS WEIGHT(Kg)
DO-201	-T	1,200	1,200	5.0	52	330	355*350*335	4,800	9.10

AMMO PACK

PACKAGE	PACKING	REEL	COMPONENT	TAPE SPACE	BOX SIZE	CARTON	CARTON	GROSS
	CODE	(EA)	SPACE(mm)	(mm)	(mm)	SIZE(mm)	(EA)	WEIGHT (Kg)
DO-201	-F	600	9.5	52	255*73*100	400*268*225	6,000	9.9



Revise History					
Content	Data				
Add AECQ -101 qualified	2018-11-20				
	Content				

DISCLAIMER NOTICE

Rectron Inc reserves the right to make changes without notice to any product specification herein, to make corrections, modifications, enhancements or other changes. Rectron Inc or anyone on its behalf assumes no responsibility or liability for any errors or inaccuracies. Data sheet specifications and its information contained are intended to provide a product description only. "Typical" parameters which may be included on RECTRON data sheets and/ or specifications can and do vary in different applications and actual performance may vary over time. Rectron Inc does not assume any liability arising out of the application or use of any product or circuit.

Rectron products are not designed, intended or authorized for use in medical, life-saving implant or other applications intended for life-sustaining or other related applications where a failure or malfunction of component or circuitry may directly or indirectly cause injury or threaten a life without expressed written approval of Rectron Inc. Customers using or selling Rectron components for use in such applications do so at their own risk and shall agree to fully indemnify Rectron Inc and its subsidiaries harmless against all claims, damages and expenditures.



Mouser Electronics

Authorized Distributor

Click to View Pricing, Inventory, Delivery & Lifecycle Information:

Rectron: MUR460