

大日科技股份有限公司

Tilt Sensor Switch

Item No.	RBS070412	Description	Ball-Contact	Version	11
Page	1 of 7		Publish Date	May. 1	5, 2018

FUNCTIONS

- 1. 45° Tilt Detecting within a 360° radius with 45° bended leads.
- 2. Up-Side Down Detecting



- 1. Wake up systems for power saving, such like remote controller.
- 2. Anti-theft / Anti-tamper devices
- 3. Alarm system
- 4. Earthquake detecting
- 5. Automatically shut off for Sporting equipment
- 6. Entertainment device: video game consoles, toys
- 7. Garage door opener.

FEATURES

- 1. Suitable for sloping PCB at 45°.
- 2. Switch state: DIP Normal close.
- 3. Housing made of high insulation plastic material, free from electric conduction and rust problem.
- 4. Gold-plated ball and terminals, low possibility of oxidization.
- 5. All plastic materials subject to industrial purpose, resist high temperature and meet fireproof function.
- 6. Simple ON and OFF signals, easy for design.
- 7. RoHS compliance, an ideal substitute for mercury switch.
- 8. A more economical tilt and rotation detection option than IC design solution.
- 9. All made in Taiwan and examined before shipment.







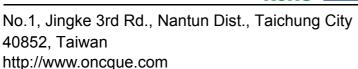


Tel: +886-4-2358-8178









Fax: +886-4-2358-3555 E-mail: oncque@oncque.com.tw



大日科技股份有限公司

Tilt Sensor Switch

Item No.	RBS070412	Description	Ball-Contact	Version	11
Page	2 of 7		Publish Date	May. 15	5, 2018

PATENTS

- 1. Taiwan Patent No. M 437246
- 2. Taiwan Patent No. I 476797
- 3. Taiwan Patent No. I510356
- 4. U.S.A. Patent No. US 6,518,523 B1
- 5. U.S.A. Patent No. US 7,256,360 B1
- 6. U.S.A. Patent No. US 9,058,945 B2
- 7. China Patent No. 201220308500.8
- 8. China Patent No. 201220079187.5
- 9. China Patent No. 201210218323.9









Tel: +886-4-2358-8178

Fax: +886-4-2358-3555









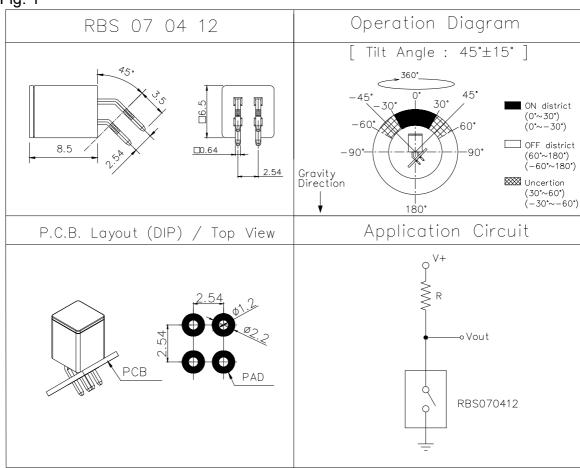
大日科技股份有限公司

Tilt Sensor Switch

Item No.	RBS070412	Description	Ball-Contact	Version	11
Page	3 of 7		Publish Date	May. 1	5, 2018

DIMENSIONS / OPERATION / P.C.B. LAYOUT (Unit: mm, Tolerance: ±0.25mm)

Fig. 1











Tel: +886-4-2358-8178

Fax: +886-4-2358-3555









大日科技股份有限公司

Tilt Sensor Switch

Item No.	RBS070412	Description	Ball-Contact	Version	11
Page	4 of 7		Publish Date	May. 15	5, 2018

Current/Voltage Suggested

Input Current (mA)	Operating Voltage (V)	Condition
1.0	5	-

ELECTRICAL CHARACTERISTICS

1.	Contact Rating	10mA, 5VDC	
2.	Contact Resistance	10Ω max.	
3.	Operation Diagram	Refer to Fig .1	
4.	Insulation Resistance	1000 MΩ min., 100 VDC	
5.	Dielectric Strength	500 VDC min., 1 minute	
6.	Capacitance	5 pF max.	
7.	Conductive rate	90% min.	









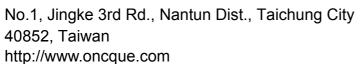
Tel: +886-4-2358-8178

Fax: +886-4-2358-3555











大日科技股份有限公司

Tilt Sensor Switch

Item No.	RBS070412	Description	Ball-Contact	Version	11
Page	5 of 7		Publish Date	May. 1	5, 2018

RELIABLE TEST ITEMS

Reliable Test for RBS070412

	Test Item	Contents	
1	Operating Temperature	-25°C ~ 85°C	
2	Storage Temperature	-40°C ~ 85°C	
3	Humidity	40 °C / 95 %RH	
4	Mechanical Life	2 Hz, horizontal	
	Mechanical Life	1,000,000 times	
5	Electrical Life	100,000 times	

SOLDERING CONDITION

Following soldering conditions are for reference only, please use soldering information that solder paste manufacturer recommends.

Condition Suitable Production Process	Soldering Temperature	Soldering Time	Wattage of Manual Soldering	Туре
Wave Soldering	260±5°C	< 5 seconds max.	-	DIP
Manual Soldering	300±5°C	< 3 seconds max.	30W or Temperature- controlled manual soldering	DIP





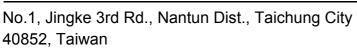




Tel: +886-4-2358-8178







http://www.oncque.com

Fax: +886-4-2358-3555 E-mail: oncque@oncque.com.tw



大日科技股份有限公司

Tilt Sensor Switch

Item No.	RBS070412	Description	Ball-Contact	Version	11
Page	6 of 7		Publish Date	May. 18	5, 2018

PACKAGE

	Part Number	Package	Quantity	Total	Dimension(mm)
		PE Bag	500 pcs	500 pcs	205L*145W
1.	RBS070412	Inner Box	8 PE Bags	4,000 pcs	348L*191W*85H
		Carton	3 Boxes	12,000 pcs	364L*278W*213H

X Package shown as below for reference.











Tel: +886-4-2358-8178









大日科技股份有限公司

Tilt Sensor Switch

Item No.	RBS070412	Description	Ball-Contact	Version	11
Page	7 of 7		Publish Date	May. 15	5, 2018

NOTE

- 1. Suggestion for usage: For vibration usage or application, we suggest to add hysteresis for IC; if vibration is heavy, optical type of sensor switch is recommended.
- 2. For the continued product improvement as one of the company policy, specifications may change or update without notice. The latest information can be obtained through our sales offices. Normally, all products are supplied under our standard conditions.
- 3. If buyer's products will stay in power supply for a long time which needs very high stability, optical sensor switch is strongly recommended.

PRECAUTIONS FOR USE

- 1. If the products is intended to be used for other endurance equipment requiring higher safety and reliability such as life support system, space and aviation devices, disaster and safety system, it's necessary to make verification of conformity or contact us for the details before using.
- 2. Do not try to clean the switch with a solvent or similar substance after the soldering process.
- 3. Use water-soluble flux may damage the switch.
- 4. Please follow the soldering instruction accordingly, otherwise might lead to defective.
- 5. Do not use switch in the environment of high humidity, because such an environment may cause the leakage current between the terminals.
- 6. Please do not exceed the rated load as there will be a risk of disabling the product function.
- 7. In the circuit, switch should not be near or directly connected with the magnetic component solder joints (for example: relays, transformers, etc.).









Tel: +886-4-2358-8178

Fax: +886-4-2358-3555







Mouser Electronics

Authorized Distributor

Click to View Pricing, Inventory, Delivery & Lifecycle Information:

OncQue: RBS070412